

## **TG SERIES** 12-80W LED TRACK LIGHT (C) ROHS FC VO ERP

TG series track light is the super anti-glare lighting with variety of shapes, but the photoelectric parameter will be in common as long as same power. It can meet demands of almost all lighting designs. And the UGR can be under 10.

----Patent Design!

Compatible with most brands of track system NORLUX, STAFF, NORDIC, GLOBAL, NUCO, EUTRAC, IVELA. etc.

Support almost all the famous Light source and Driver Perfectly compatible with the same light fixture, same size with different light source and driver

**Completely free solder assembling** Replace any accessories perfectly without any damages, no need soldering tools

Perfect secondary optical design for accent lighting

High CRI, High lumens, Low decay LED (L-80) Basic characteristic: 150lm/w under CRI>90 & 3000K

Flicker free driver & 5 years warranty for whole lamp Support Triac dim, 1-10V dim, DALI dim, DMX dim, 2.4 G dim, warm dim, etc.

|--|--|--|

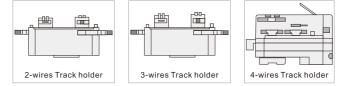
T 01 F 20 43 S

5	F, H, G, X, S		
Power	20W,30W,40W,60W,8	ow	
Track type	2 wires 1 circuit. 3 wires	s 1 circuit. 4 wires 3 ci	ircuits


Lamp grade		

Standard, Economic

Available track holder: 2 wires 1 circuit, 3 wires 1 circuit and 4 wires 3 circuits.



Self-design BESUN COB LED with Epistar chip, ceramic PCB and pure gold thread, which has features of high light efficiency, high CRI, high stability, low light decay, low SDCM, etc.The most representative feature of BESUN COB LED: 150lm/W under CRI>90, R9>50 & 3000K, and the highest CRI can be CRI>97. Also, even if half of the chips don't work, just less than 20% reduction in luminous efficiency.




Support Triac dim, 1-10V dim, Dali dim, DMX dim, 2.4G dim, Perfectly compatible with almost all famous light source & driver: Philips, CREE, CITIZEN, Tridonic, Osram, Lifud, Eaglerise, Meanwell, etc.



Power 7-12W can be CCT adjustable from 2000K to 2800K by Triac dimmable. Lower CCT, low power & lumen will be lower relatively. And 2800K will be with highest luminous flux output.

Power 20-50W can be CCT adjustable from 2700K to 5700K, but power keep the same, and the brightness depends on current CCT only.

Application: Widely used as indoor main illumination lighting in hotel, restaurant, library, museum, exhibition, High-end clubs, etc.



## **T05G SERIES**


Optional mounting ways: Track mounted (2 wires 1 circuit, 3 wires 1 circuit and 4 wires 3 circuits).



## CCT: 2700K, 3000K,4000K,5000K,6000K; CRI: CRI>90,R9>50/CRI>97,R9>95

Item No.	T05G2043S T05G20(21/31)S	T05G3043S T05G30(21/31)S	
Power(W)	20W total 22W	30W total 32W	
Illumination	900-1400lm	1600-2000lm	
Beam angle	15°	15°	
N. W.	0.7kg	1.1kg	
Packing	61*27*41CM 6pcs	73*30*50CM 6pcs	
Input voltage	AC100-277V or AC200-24		











20W Size (mm)